# MDF-60H485

## -60 ℃ MEDICAL DEEP FREEZER





## **FEATURERS**



## Fast pull down

Better cooling performance



### **Coil evaporator**

Better temperature uniformity



### **Inner-door design**

4 individual inner door



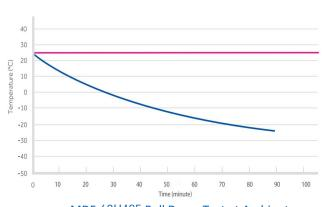
## **Universal castor wheels**

Proven heavy-duty castors with brake



#### **Lockable doors**

Standard locks with keys



MDF-60H485 Pull Down Test at Ambient



## **High-quality steel materials**

Antibacterial and corrosion resistant



#### Precise temp. control

Temp. control accurate to 0.1°C



## 5 types of alarm

Audible and visual alarms




### Variable space


Height adjustable shelves



### **Eco-friendly**

CFC-free refrigerant and energy-saving





## **STRUCTURE**





## **PARAMETER**

Performance		Refrigeration System		Alarms	
Cooling method	Direct Cooling	Refrigerant	R4001	High/low temperature	Υ
Defrost	Manual	Temp. controller	Microprocessor	Power failure	Υ
Shelf/drawer	/	Sensor	NTC	Sensor error	Υ
Temperature range	-25℃~-60℃	Display	Digital display	Controller failure	Υ
Ambient temperature	10~32℃	External material	SPCC sprayed steel	Door ajar	Υ
Noise (db)	53	Compressor QTY	CUBIGEL/1	Power failure backup	12 hours
Electrical Data		Dimensions		Other	
Voltage frequency( V/Hz)	220V 50Hz	Package size(W*D*H)(mm)	1775*900*1050	Inner door	/
Power (W)	600W	Capacity (L/cu.ft)	485/17.12	Remote alarm port	Optional
Current (A)	3.44A	Exterior size(W*D*H)(mm)	1670*810*930	Access port QTY/Dia.	1/25mm
Power consumption	7.45kWh/24h	Interior size(W*D*H)(mm)	1455*525*665	Internal material	SPCC sprayed steel